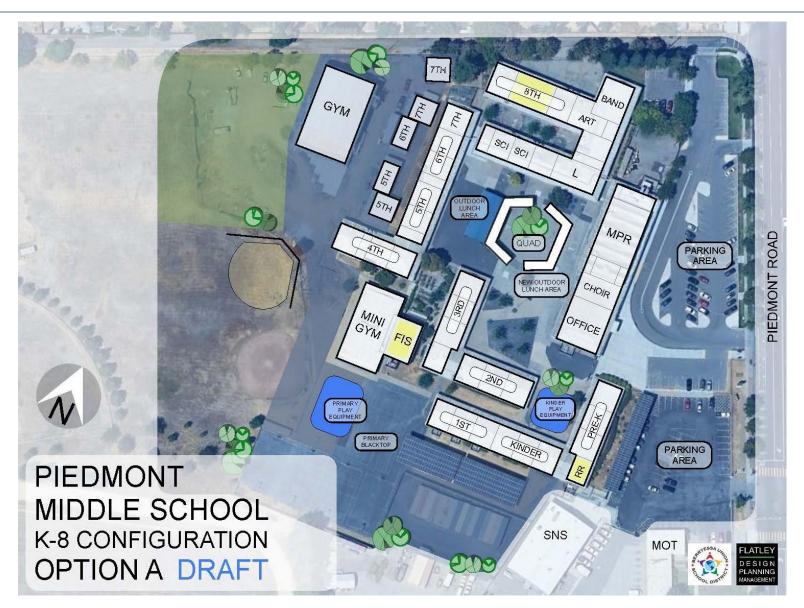
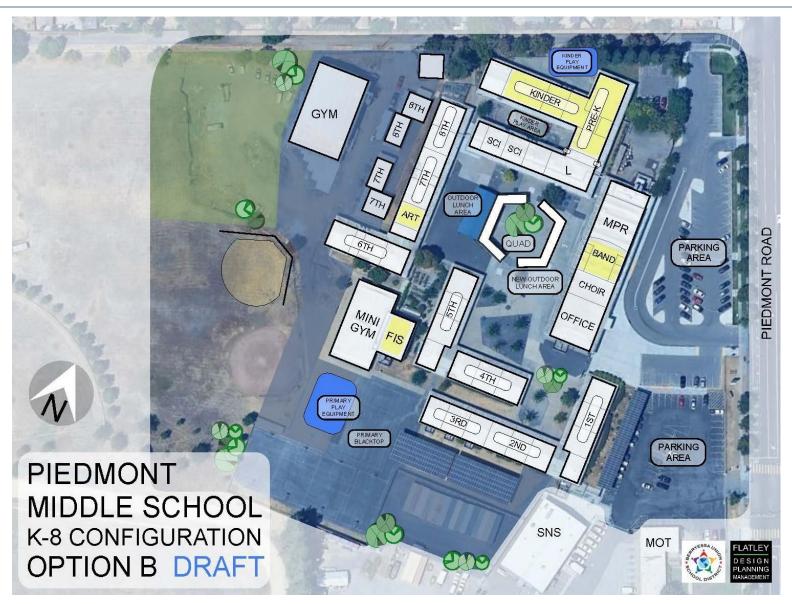


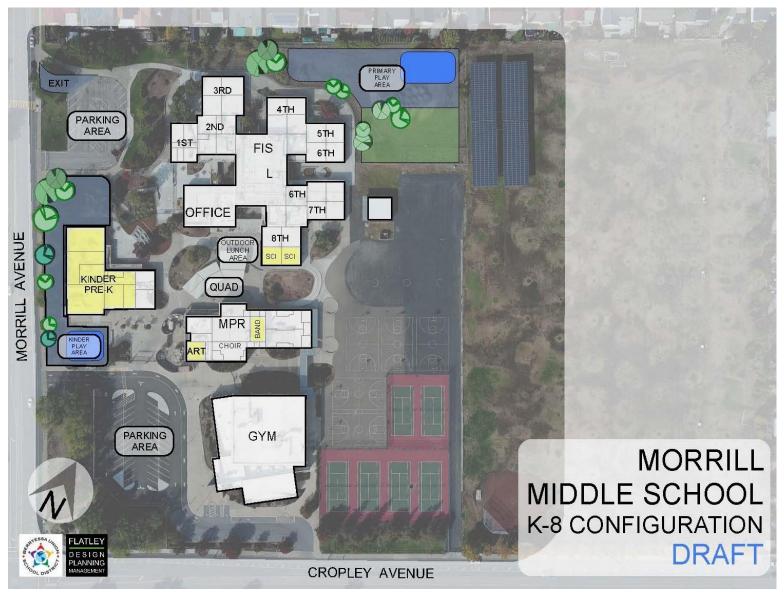
# School Consolidation Advisory Committee

September 5, 2024

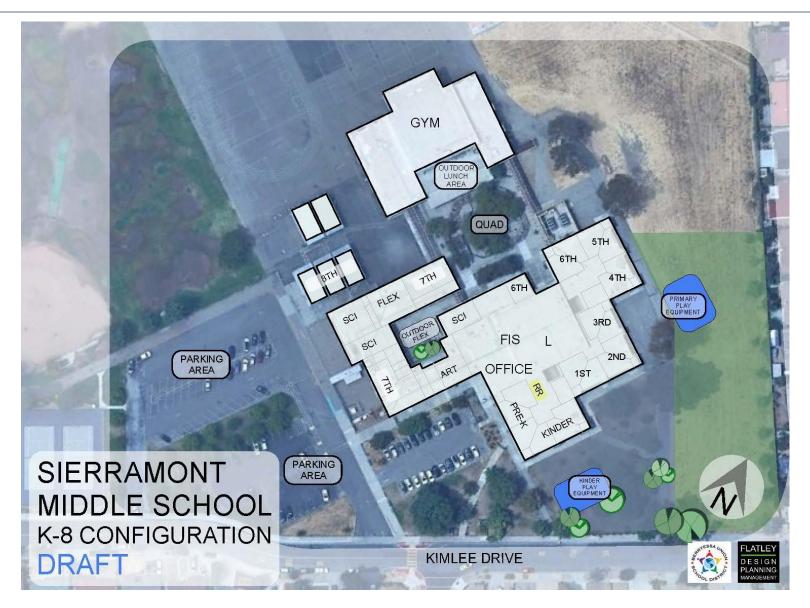




BUSD - School Consolidation Advisory Committee



**BUSD - School Consolidation Advisory Committee** 



Capacity for configurations by grade						
Site	6th - 8th	TK - 8th				
PMS Option A	996	940				
PMS Option B	996	940				
MMS	1008	968				
SMS	996	940				

<sup>\*</sup> The student capacity is less for TK – 5 classrooms than for 6th – 8th classrooms

- Timelines for reconfiguration
  - PMS (both options) 12 to 18 months
  - MMS 12 to 18 months
  - SMS 8 months
- Approximate cost for reconfiguration
  - PMS Option A \$4,095,000
  - PMS Option B \$7,346,000
  - MMS \$ 8,479,000
  - SMS \$2,351,000
- Bond project priority changes would be necessary to fund the above options

## **K-6 Analysis**

- Schools needing additional portables if 6<sup>th</sup> grade moved back to elementary
  - Cherrywood 3 portables
  - Majestic Way 1 portable
  - Northwood 1 portable
  - Vinci Park 1 portable
- Cost to move existing portable \$225,000
- Cost to purchase new portable \$462,000

## **Utilization Rates w/ 6th Grade at Elementary Schools**

ELEMENTARY SCHOOLS	TOTAL CLASSROOMS	CLASSROOM CAPACITY	2025-26 ENROLLMENT	2025-26 UTILIZATION	2025-26 EXCESS CAPACITY
BROOKTREE	23	550	389	70.73%	161
CHERRYWOOD	29	790	595	75.32%	195
LANEVIEW	24	590	418	70.85%	172
MAJESTIC WAY	24	620	484	78.06%	136
NOBLE	22	558	437	78.32%	121
NORTHWOOD	26	702	620	88.32%	82
RUSKIN	27	706	415	58.78%	291
SUMMERDALE	23	614	337	54.89%	277
TOYON	24	544	265	48.71%	279
VINCI PARK	29	776	664	85.57%	112
Total Elementary Schools	251	6,450	4,624	71.69%	1,826

MIDDLE SCHOOLS	TOTAL CLASSROOMS	CLASSROOM CAPACITY	2025-26 ENROLLMENT	2025-26 UTILIZATION	2025-26 EXCESS CAPACITY
MORRILL	34	1,008	456	45.24%	552
PIEDMONT	33	996	439	44.08%	557
SIERRAMONT	33	996	458	45.98%	538
Total Middle Schools	100	3,000	1,353	45.10%	1,647

### **SURVEY DATA AND RESULTS**

# **Questions?**

Thank you